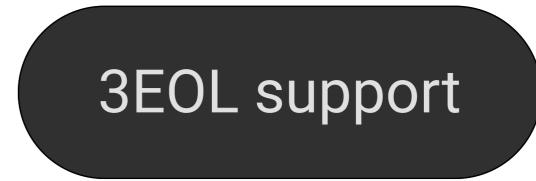
# 

# MultiTransmitter

Module to integrate third-party wired detectors with Ajax security system











A hub is required for operation. Find the detailed information on the device by the link:





1



https://ajax.systems/support/devices/multitransmitter/



18 inputs for third-party wired devices


400 mUp to 400 m of cable length between devicesund MultiTransmitter



# The second life of an old wired alarm

MultiTransmitter opens new markets and allows building modern complex security based on existing wired equipment installed at a facility.

Ajax's security system users get security control via app, data-rich notifications, and scenarios with this integration module and old third-party wired devices.



An installer can set up the system or device in the PRO app, both while on-site and remotely.

## Maximum compatibility with the new firmware

MultiTransmitter allows connecting a wide range of wired sensors. The integration module with firmware version 2.13.0 and higher supports NC, NO, EOL, 2EOL, and 3EOL connection types. EOL resistance detects automatically in the PRO app.

The device supports EOL's with resistance from 1 k $\Omega$  to 15 k $\Omega$  each with total resistance of 30 k $\Omega$ . To increase the protection against sabotage, EOL's with different resistance can be used in one sensor. MultiTransmitter has three independent 12 V --- power outputs for third-party wired sensors: one for fire sensors and two for the rest devices. Recommended EOL ratio: R1 = R,  $R2 = 2 \cdot R$ ,  $R3 = 3 \cdot R$ .

MultiTransmitter has four 12 V- power outputs for third-party wired sensors: one for fire sensors and three for other devices.

We'll stop shipping old versions of MultiTransmitter in favor of the new one. New devices will have different packaging with 3EOL icons to avoid confusion. Choose and install the equipment that precisely matches the client's needs.

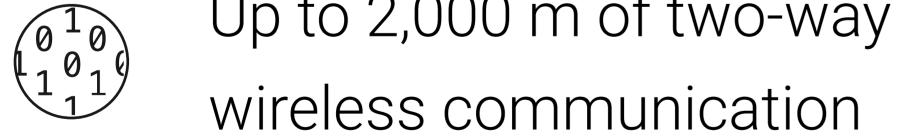
#### **Two-way encrypted communication**





Jeweller is a two-way wireless data transfer protocol that provides fast and reliable communication between hub and devices. The protocol delivers instant data-rich alarms: security companies and users know which device was triggered, when and where it happened.

Jeweller features encryption and authentication to prevent forgery and polling to display devices' status in real time. Supporting up to 2,000 m of wireless connectivity, Jeweller is ready to protect facilities and deliver the best user experience for both end users and installers.



Up to 2,000 m of two-way encrypted



#### Technical specifications

Compliance with standards

EN 50131 (Grade 2) PD 6662:2017 INCERT UL985, UL1023, UL2610 ULC S545, ULC S304

Compatibility

Hubs all Ajax hubs\*

Range extenders all Ajax radio signal range extenders

Communication with control panel

Jeweller
communication
technology

Frequency bands 866.0 - 866.5 MHz 868.0 - 868.6 MHz 868.7 - 869.2 MHz 905.0 - 926.5 MHz 915.85 - 926.5 MHz 921.0 - 922.0 MHz Depends on the region of sale Connected devices

### Number of zones

One wired device per zone

Connection types NO, NC, EOL With MultiTransmitter firmware version under 2.13.0

NO, NC, EOL, 2EOL, 3EOL With MultiTransmitter firmware version

Maximum effective radiated power (ERP) ≤ 25 mW

Communication range up to 2,000 m in a line of sight

Polling interval 12–300 sec Set by admin in the app 2.13.0 and higher

EOL resistance from 1 k $\Omega$  to 7.5 k $\Omega$ with 100  $\Omega$  increment With MultiTransmitter firmware version under 2.13.0

from 1 kΩ to 15 kΩ for each resistor, up to 30 kΩ of total resistance With MultiTransmitter firmware version 2.13.0 and higher, EOL resistance measured automatically in PRO apps Alarm types pulse, bistable

3

Casing

Colour white, black

**Dimensions** 196 × 238 × 100 mm

Weight 805 g

Tampering alarm

Connected devicesCable length between<br/>detectors and<br/>MultiTransmitter<br/>up to 400 mWhen using a signal cable<br/>with a 0.22 mm² copper-<br/>clad aluminium conductor

Power supply for connected devices

	Two tampers to detect the lid opening and alert of detachment from a wall		4 main power outputs: 10.5–15 V=, up to 1 A in total One power output for fire detectors, and three outputs for other devices
Power supply	<b>Main power supply</b> 100–240 V, 50/60 Hz	Installation	Operating temperature range from -10°C to +40°C
	Backup power supply		
	12V == accumulator with up to 7 Ah capacity with		Operating humidity up to 75%
	a full charge cycle of up		
	to 30 h		Ingress protection
	Backup battery not included		IP50
Complete set	MultiTransmitter		
	Power cable		
	Screw terminal block		
	Adapter** 12 V battery		
	connection cable		
	Casing		
	Installation kit		

#### Quick start guide

\*Hub does not support 2EOL/3EOL connection types.

\*\*Only for INCERT compliance.